1: Create an account

ScholarOne Manuscript Journal o	₅™ f Dairy Research	CAMBRID UNIVERSITY PR
Log In Reset Pa	ssword Create An Account	
A Please ad	d this site to your po	op-up blocker except
Blocking pop-ups on t	his site may prevent peer-review r isabling pop-up blockers	
Journal of Dairy Res	Log In	
international desired the set	puorgidar User ID	Create an Account
	Password	Reset Password
	*	۲

- Look for "req" as minimum information
- Keep it simple: you can add info later
- You will be asked for your personal details
- Use "Next" to move on each time
- When asked for affiliation details, please include "city"
- Remember to choose "area of expertise"
- We recommend choosing only one "specialism"
- Choose up to 5 "keywords"
- Choose "Finish", then "Log in"

2: Submit your manuscript



Help

- FAQs & User Guides I
- Journal Home II
- Site Support I

Journal of Dairy Research

The *Journal of Dairy Research* is an international Journal of high-sta biology, wellbeing and technology of lactating animals and the foods is a major strength. Cross-disciplinary research is particularly welcor species and research dealing with consumer health aspects of dairy lactation sciences.

• Step One:

- Choose article type, enter title and abstract
- Choose profile

• Step Two:

- Upload manuscript, Supplementary File and first Figure/Table file
- Add additional Figures or Tables (file numbering will adjust automatically)

• Step Three:

- Choose specialism from list (preferred, if possible) or enter your own
- Choose keywords in same way

Step 4: Authors & Institutions

* = Required Fields

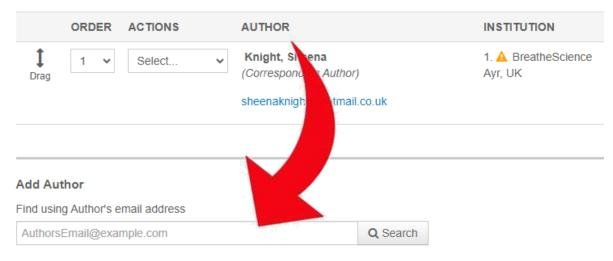
Open Researcher and Contributor ID (ORCID) is a non-profit organization dedicated to solving the long-standing problem in scholarly communication by creating a central registry of unique identifiers for individual researchers and transparent linking mechanism between ORCID and other current author identifier schemes. To learn more about O visit http://orcid.org/content/initiative



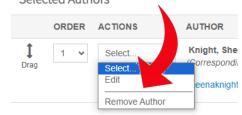
Create an ORCID iD Associate your existing ORCID iD

Authors

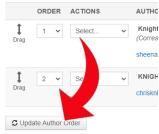
* Selected Authors



- Step Four:
- Enter co-author names and affiliations
- Take care to get all details correct, especially surname
- "Actions" includes an edit function



 Once all are entered, adjust order if necessary * Selected Authors



 Remember to check ALL of the declaration boxes

Step 5: Reviewers

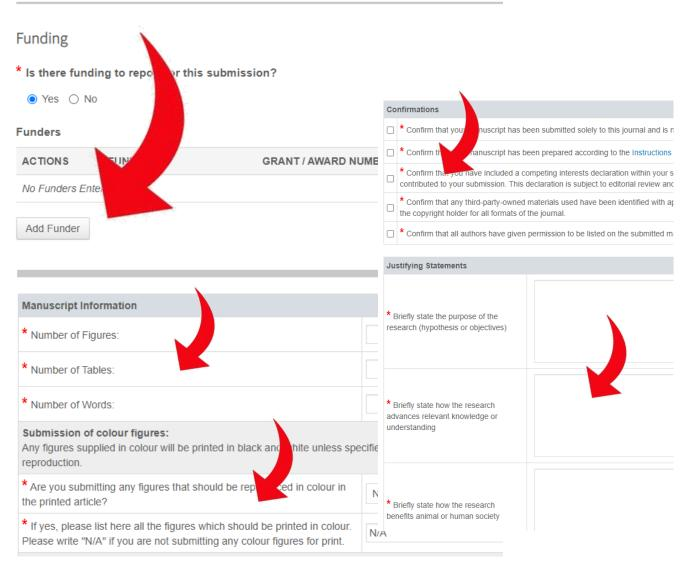
Please list any recommended or opposed reviewers.

* = Required Fields			
Reviewers			
ACTIONS	REVIEWER		
Add Reviewer	Add Review	er	×
		Ω Special Chara	acters
I confirm that those individuals identified	* First/Given Name		
	* Last/Family Name		
	* Email		
	Institution 🔞		
	Department		
	Phone Number		
	* Preference	 I recommend this Reviewer I oppose this Reviewer 	

- Step Five:
 - You have the option to recommend or oppose reviewers

Step 6: Details & Comments

* = Required Fields



• Step Six:

- If the research was funded, that information needs to be added
- Manuscript information must be added
- Specify printing requirements for figures (there is a cost for printed colour figures, but not for online)
- Specify file name for any Supplementary File

- Check the Confirmation boxes
- Add your Justifying Statements (we these to help us assess the manuscript)

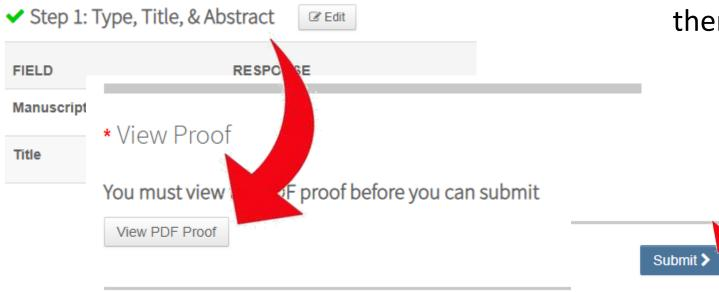
You're almost done! Please view your proof below.

Step 7: Review & Submit

Review the information below for correctness and make changes as needed page, you MUST CLICK 'SUBMIT' to complete your submission.

* = Required Fields

* Verify Step Information



- Step Seven:
 - Check through all of the infomation that you have entered
 - Open and check the pdf file
 - If everything is correct, press Submit
 - If you need to make changes, go to the appropriate step and make them, then work back to Step Seven

